Richard Devlin Chair Oregon

Ted Ferrioli Oregon

Guy Norman Washington

Patrick Oshie Washington



Bo Downen Vice Chair Montana

Jennifer Anders Montana

> Jim Yost Idaho

Jeffery C. Allen Idaho

15 July 2020

#### MEMORANDUM

TO: Council Members

#### FROM: Stacy Horton, Washington State Staff

SUBJECT: Hanford Reach Fall Chinook Protection Program (HRFCPP)

#### BACKGROUND:

- Presenters: Tom Dresser, Fish and Wildlife Manager, Grant PUD, Peter Graf, Fisheries Scientist, Grant PUD, and Paul Hoffarth, Washington Department of Fish and Wildlife, District 4 Fish Biologist.
- Summary: The Hanford Reach Fall Chinook Protection Program (HRFCPP) is an agreement between Grant, Chelan, and Douglas Public Utility Districts (PUD's), Bonneville Power Administration (BPA), National Oceanic and Atmospheric Administration Fisheries (NOAAF), the Washington Department of Fish and Wildlife (WDFW) and the Confederated Tribes of the Colville Indian Reservation (CCT) to protect Hanford Reach fall Chinook salmon. This agreement is to be carried out by Grant PUD and the utility parties with respect to flows and related measures for the purpose of protecting and enhancing fall Chinook salmon in the Hanford Reach portion of the Columbia River below the Priest Rapids dam.

The 2014 Columbia River Basin Fish and Wildlife Program calls for a continuation of specific operational measures in the Hanford Reach to protect fall Chinook redds and juveniles from flow and river elevation fluctuations. The Council's fish and wildlife program asks that the parties to the agreement report periodically to ensure that operations to protect upriver brights continue to be reliably implemented.

Staff from Grant PUD and WDFW will present the Council with information on the history and need for this agreement, will summarize elements of the program, will provide the results and compliance record to date, and will identify needs for future success.

Relevance: The Hanford Reach supports one of the most productive runs of fall Chinook, often referred to as upriver brights. While not listed under the federal ESA, this run of fish still needs protection. The Hanford Reach Fall Chinook Protection Program (HRFCPP) is an agreement that defines operational constraints and other measures, and directs how Grant PUD manages flow below the Priest Rapids Project during critical periods of the life-cycle of fall Chinook salmon. Redd count data for this species has been compiled since 1948. The prevention of redd dewatering, coupled with operational controls to limit stranding and entrapment of juveniles, has led to increased productivity for these fish.

#### More Info:

Hanford Reach Fall Chinook Protection Program Executed Agreement https://www.grantpud.org/templates/galaxy/images/images/Downloads/ResourceCommi ttees/OtherLicenses/Hanford\_Reach\_Protection\_Program\_Executed\_Agreement\_4-5-04.pdf

The Hanford Reach Fall Chinook Salmon Protection Program Report for the 2018 – 2019 Protection Season

https://www.grantpud.org/templates/galaxy/images/images/Downloads/ResourceCommi ttees/OtherDocuments/2019\_Annual\_HRFCPPA\_Report\_final.pdf

# The Hanford Reach Fall Chinook Protection Program

Northwest Power and Conservation Council July 15, 2020

Operate Responsibly by Attaining Environmental, Cultural Resource and Regulatory Compliance



Powering our way of life.

## **Grant PUD & The Hanford Reach**

Chief Joseph Dam (River Mile 541.1) Capacity 2,614 MW **Corps of Engineers** 

Wells Dam (River Mile 515.1) Capacity 840 MW Douglas PUD

**Rocky Reach Dam** (River Mile 473.0) Capacity 1,300 MW ChelanPUD

**Rock Island Dam** (River Mile 453.4) Capacity 624 MW Chelan PUD

**Bonneville Dam** The Dalles Dam John Day Dam (River Mile 145.5) (River Mile 191.5) (River Mile 215.8) Capacity 2,480 MW Capacity 1,227 MW Capacity 2,160 MW Corps of Engineers Corps of Engineers Corps of Engineers

Grand Coulee Dam (River Mile 596.6) Capacity 6,809 MW **Bureau of Reclamation** 

Wanapum Dam (River Mile 415.8) Capacity 1,185 MW



**Priest Rapids Dam** (River Mile 397.1) Capacity 953 MW



#### McNary Dam (River Mile 292.0) Capacity 980 MW **Corps of Engineers**



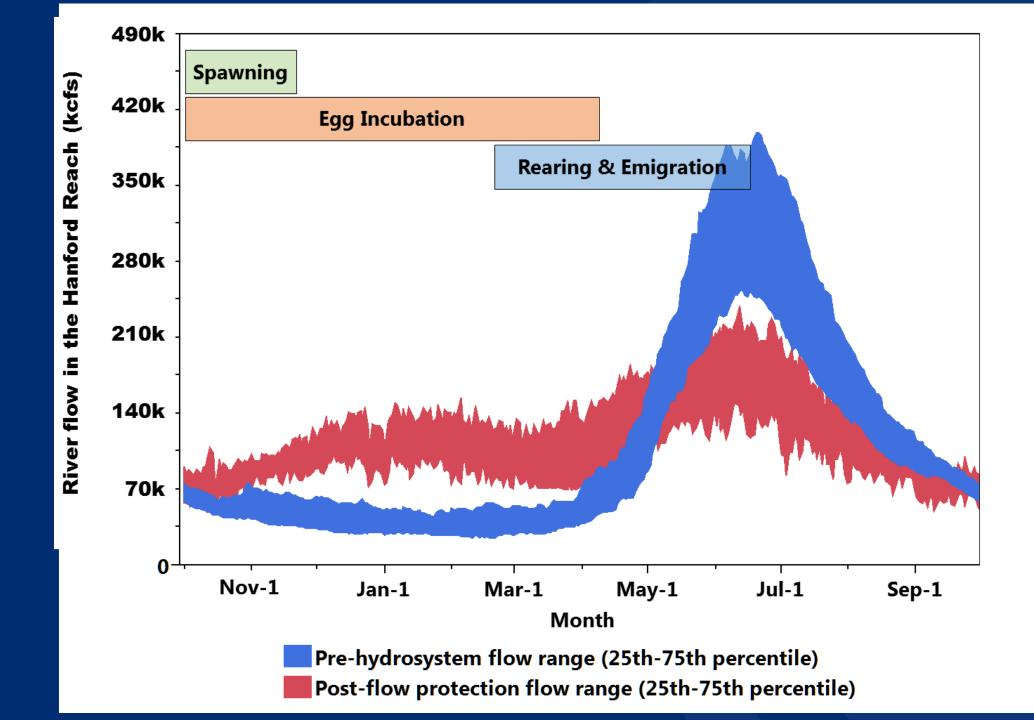




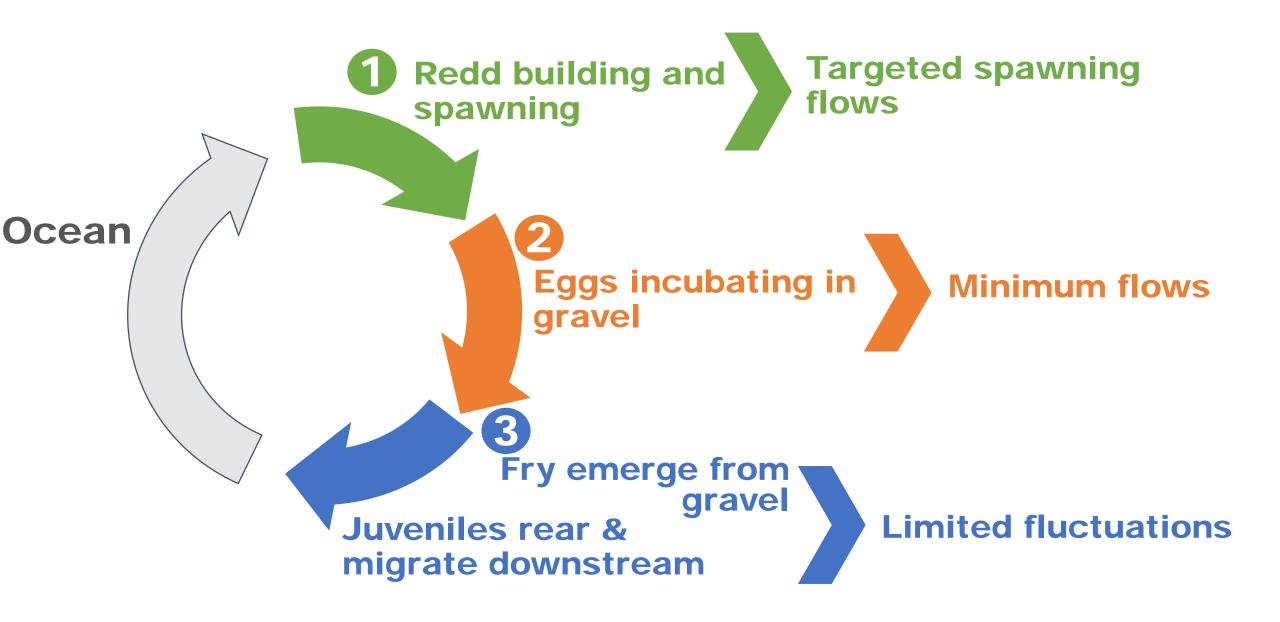
#### <u>1961</u>: Priest Rapids Dam Completed

- > <u>1970s:</u> Grant PUD funds studies on flow controls
- > <u>1983:</u> Experimental flow protections
- 1988: Vernita Bar Settlement Agreement (VBSA) formalizes protections for spawning Chinook
- 2004: Hanford Reach Fall Chinook Protection Program (HRFCPPA) signed expanding VBSA protections to include emergence and rearing
- 2012: Productivity assessments begin on protection flow outcomes

# The Protection Program Design and Operations



#### Flow protections guided by salmon life-cycle



# **Ospawning & Pre-Hatch**

Fish Behavior: Spawning Site Selection

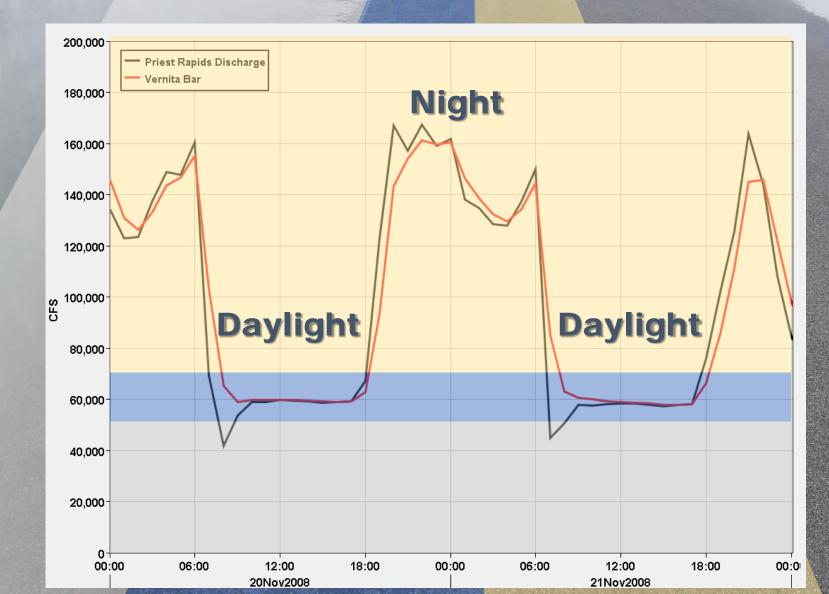
#### Flow Protection: Moderate Daytime Flow

#### 36-50 kcfs

#### 50-70 kcfs

#### 70+ kcfs

### "Reverse Load Factoring" targets 55 -70 kcfs during daylight



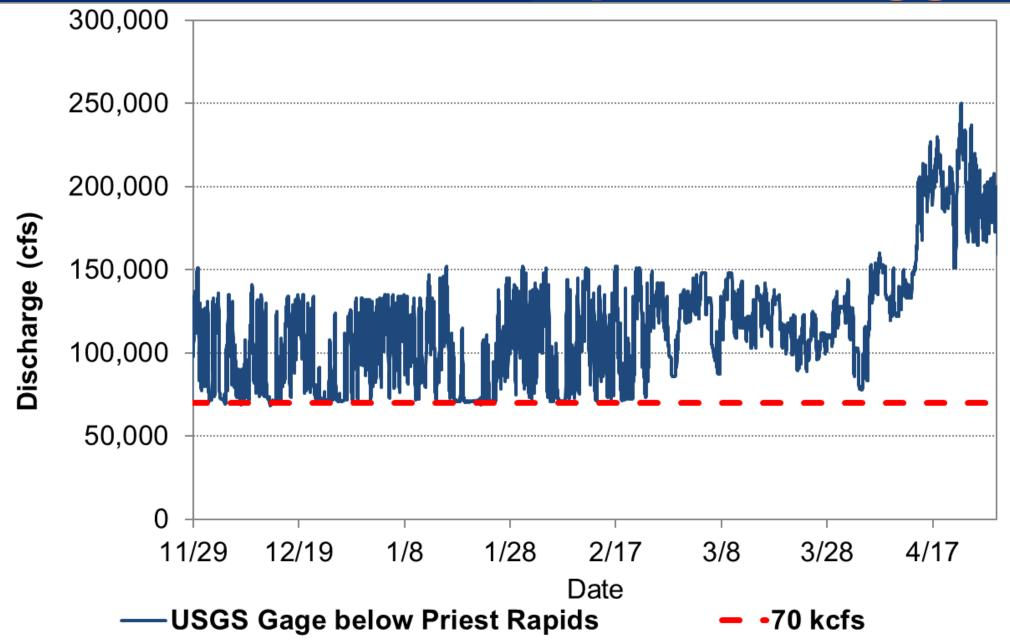


# 2 Egg Incubation

### Fish Behavior: Eggs in gravel

### Flow Protection: Minimum flows

## Minimum flows to protect eggs



## **3** Emergence and Rearing

### **Fish Behavior:**

Juveniles emerging, rearing, feeding along shoreline

## **Flow Protections:**

Minimum flows Flow fluctuation constraints

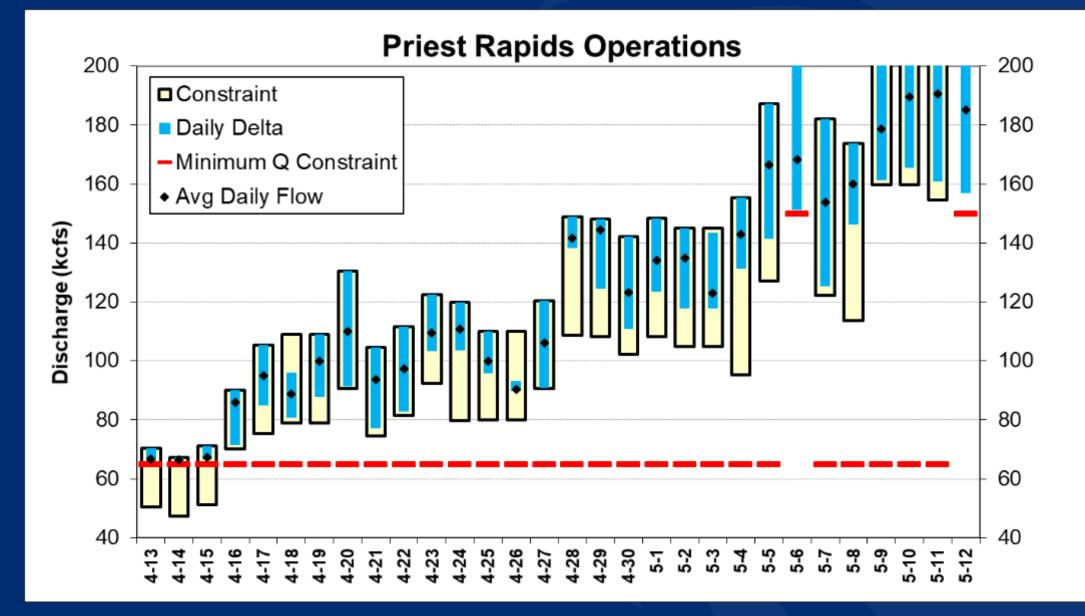





Imagery Date: 9/6/2012 46º38

Imagery Date: 9/25/2011 46°3

## **Flow Fluctuation Constraints**



# Outcomes and Compliance

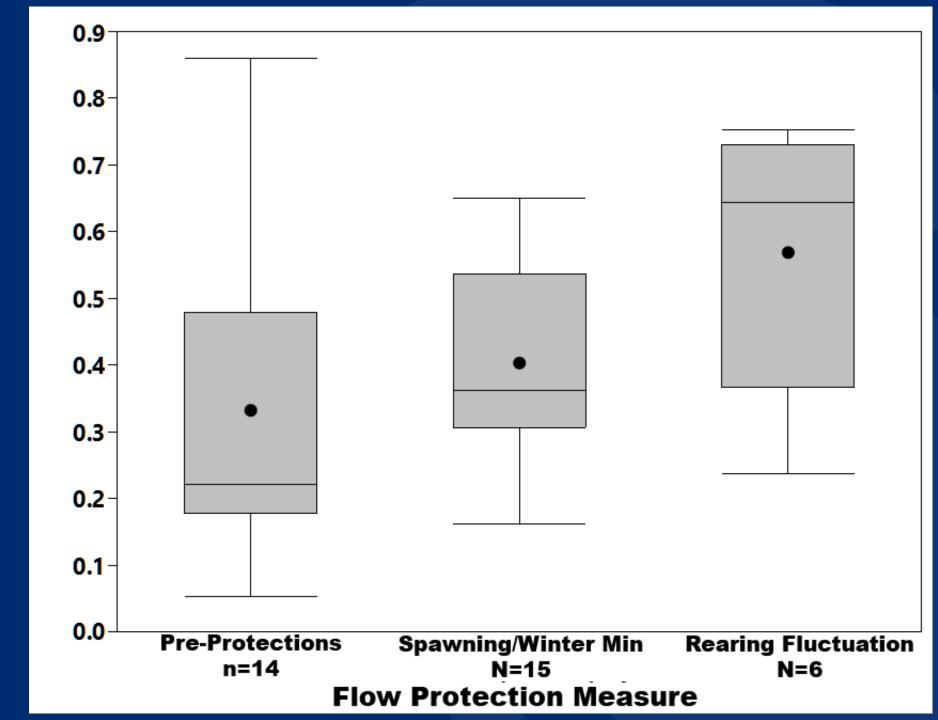


## **Compliance Learning Curve**

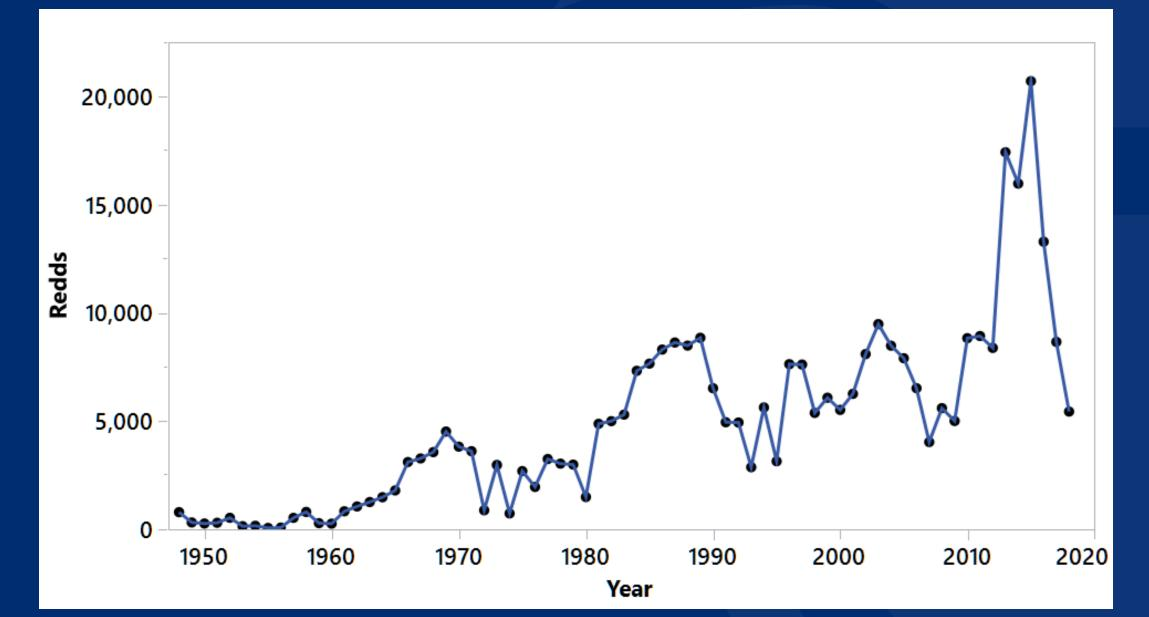
Summary of constraints and performance during the Emergence and Rearing Periods under the HRFCPPA, 2004-present.												
Migration year	Weekday Constraint		Weekend Constraint		Combined			CJAD II weekends – difference between minimum discharge and constraints (kcfs)				
	Targets	Met	Targets	Met	Targets	Met	%	1	2	3	4	
2019	69	69	27	27	95	95	100.0	19.4	1.4	32.6	17.2	
2018	61	61	24	24	85	85	100.0	5.4	27.1	128.6	3.6	
2017	72	72	30	29	102	101	99.0	28.2	25.3	1.1	6.5	
2016	68	68	28	27	96	97	99.0	1.1	49.8	-4.0	3.0	
2015	70	69	28	28	98	97	99.0	1.1	3.2	7.6	10.3	
2014	64	64	25	25	89	89	100.0	4.6	6.0	20.1	21.9	
2013	65	64	14	13	79	77	97.5	10.9	36.4	4.5	-27.0	
2012	72	72	15	15	87	87	100.0					
2011	81	80	17	15	98	95	96.9					
2010	72	68	14	14	86	82	95.3					
2009	63	57	13	11	76	68	89.5					
2008	57	57	12	9	69	66	95.7					
2007	56	55	11	8	67	63	94.0					
2006	84	66	16	11	100	77	77.0					
2005	76	60	15	7	91	67	73.6					
2004	60	39	13	8	73	47	64.4					
Mean	68.3	62.6	16.0	13.6	84.4	76.2	90.2					

### Freshwater productivity

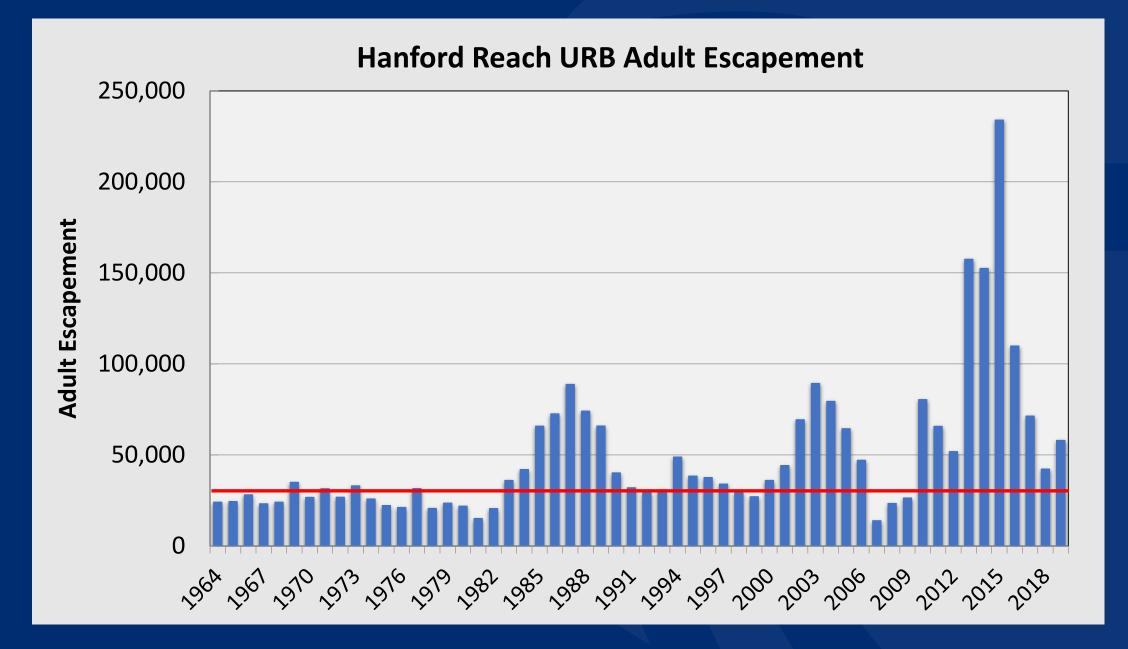
(pre-smolts per egg)



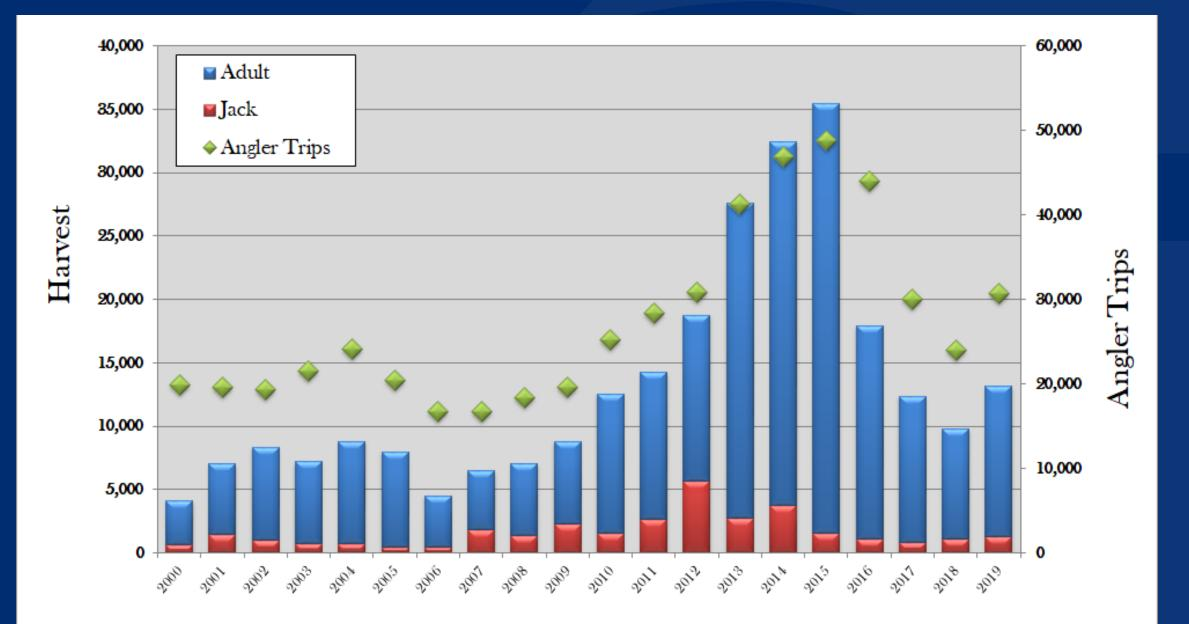
## **Redd Counts 1948 - 2018**



#### Hanford Reach URB Fall Chinook Escapement Goal = 31,100 Adults

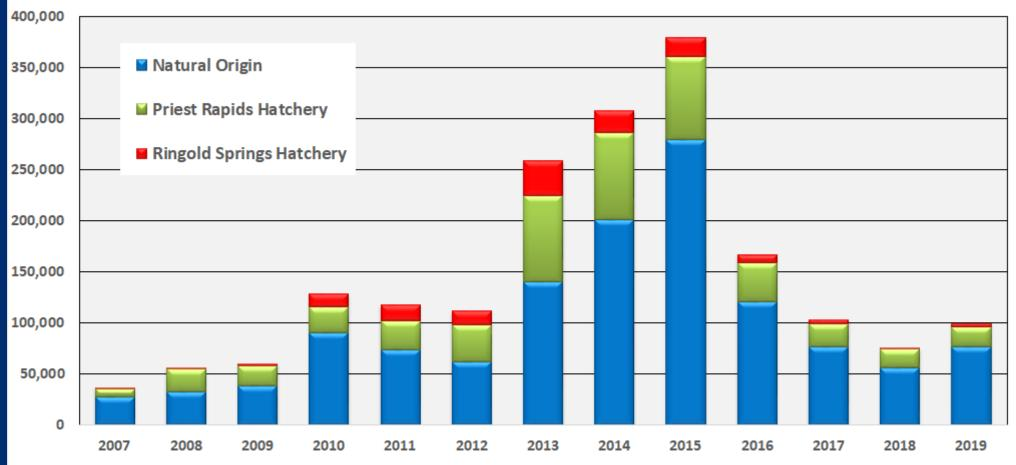


#### Hanford Reach Sport Fishery and Harvest



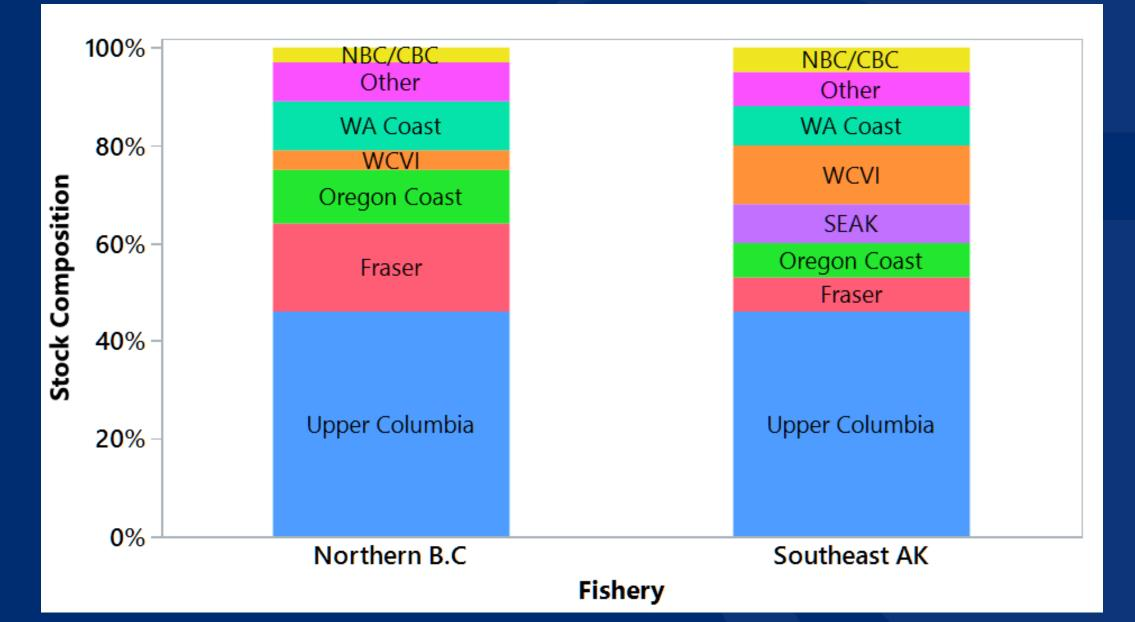
## **2020 Hanford Reach URB Return Estimates**

#### Hanford Reach URB Return Estimates



#### 2019 Return = 87,651 adults 2020 Forecast = 92,700 adults

## **Contribution to Ocean Fisheries**



# Thank you for the invitation.

<u>Contacts:</u> Tom Dresser <u>TDresse@gcpu</u>

Paul Hoffarth Paul.Hoffarth@dfw.wa.gov



Powering our way of life.